CUSTOMER REFERENCE DRAWING TOP VIEW 2 1/2" 16" FRONT VIEW

STYLE CONFIGURATIONS:

-1ST (SILVER + WHITE SHADE) -2ST (GOLD + BEIGE SHADE)

-11ST (SILVER + BLACK SHADE)

-21ST (GOLD + BLACK SHADE)

FINE ART LAMPS° This drawing, specifications and the product depicted are the exclusive property of FINE ART LAMPS[®]. In compliance with US copyright and patent requirements, notice is hereby given that this document and the product depicted shall not be copied, altered or used in any manner without the expressed written consent of FINE ART LAMPS[®].

www.fineartlamps.com Tel:(305) 821-3850 Fax:(305) 821-1564 STYLE NUMBER:

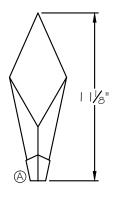
908610 (RIGHT)

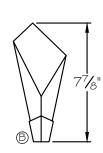
DATE:

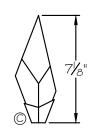
4/4/2019

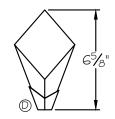
GENERAL			
GLASS TYPE	STEM COLOR	GLASS TYPE	STEM COLOR
(A) CRYSTAL #00300940	BLACK	D CRYSTAL #00300943	BLUE
B CRYSTAL #00300941	ORANGE	E CRYSTAL #00300944	GREEN
© CRYSTAL #00300942	YELLOW		

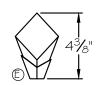
(DIMENSIONS ARE FOR REFERENCE ONLY)

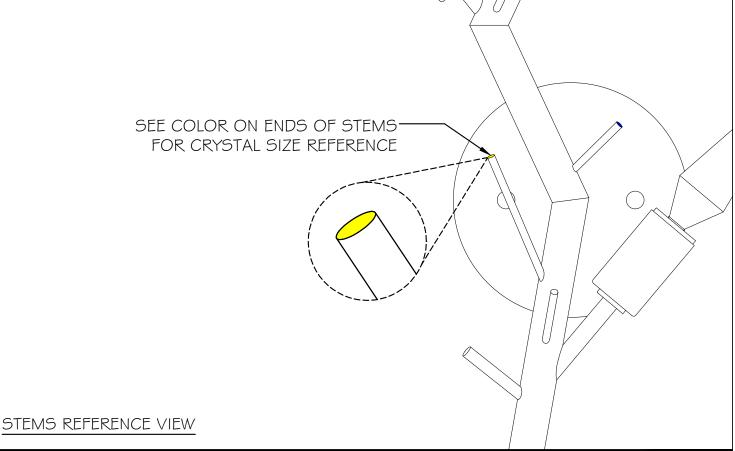












FINE ART LAMPS° This drawing and specifications are the exclusive property of FINE ART LAMPS[®] issued in strict confidence and shall not, without the prior written permission of FINE ART LAMPS[®] be produced, copied or used for any purpose whatsoever except the manufacture articles for FINE ART LAMPS[®]

www.fineartlamps.com TEL:(305) 821-3850 STYLE NUMBER:

GENERAL

PART NUMBER:

FORET CRYSTAL REFERENCE